
Payden&Rygel Quarterly Portfolio Review

4th Quarter 2016 Day to Day Fund





LETTER FROM THE CEO

January 2017

Dear Client,

As we look back on the past year, we note that global financial markets repeatedly made the leap from uncertainty to certainty, each time as if they knew what would happen next. It reminds us of a quote from Sir Winston Churchill—"Fate holds terrible forfeits for those who gamble on certainties."

The outlook in January of 2016, and subsequent market movements, indicated a continuing trend toward lower interest rates and uncertainty over the actual growth of the US and other major global economies. These trends continued during the first half of this year, as global interest rates continued to fall sharply, with negative rates in Germany and Japan. In the US, the Federal Reserve Board continued to be cautious about lower inflation rates and therefore took no action on increasing the Federal Funds rate at that time.

Our view was slightly different, as our assessment of the US economy in the second quarter was positive. Wage growth seemed to be on track, and we were looking for higher inflation rates in the 2% to 2½% range. These trends forecasted an increase in the Federal Funds rate in the second half of the year.

The first surprise came with the Brexit vote and the subsequent assessments of what "might happen" over the near to intermediate term. The second surprise was the election of Donald Trump as the 45th President of the United States. It is difficult at this time to assess the impact of these events on the global economy, but one thing that we feel strongly about is diversification and liquidity in managing portfolios.

As 2017 begins, we remain positive on US economic and wage growth and we believe this will support a continued positive trend in corporate earnings across the board. We are anticipating a modest increase in short-term interest rates in line with the positive outlook for the US economy. Our approach globally is somewhat more cautious, and the uncertainties that exist will take at least 12 to 18 months to work themselves out.

Our very best wishes for health and happiness in 2017!

Sincerely,

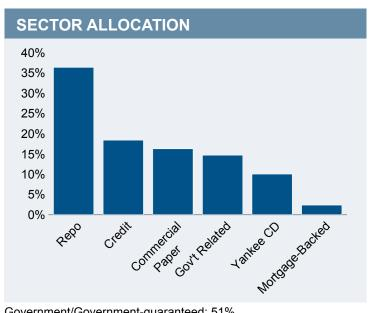
Joan A. Payden President & CEO

FLORIDA TRUST DAY TO DAY FUND

Portfolio Review and Market Update - 4th Quarter 2016

PORTFOLIO CHARACTERISTICS (As of 12/31/2016)

| Portfolio Market Value | \$525.8 million |
|-----------------------------------|-----------------|
| Weighted Average Credit Quality | AAA |
| Weighted Average Duration | 0.12 years |
| Weighted Average Days to Maturity | 50 days |
| SEC 30-Day Yield (net) | 0.64% |



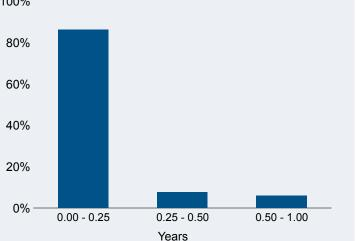
Government/Government-guaranteed: 51%

PORTFOLIO RETURNS - Periods Ending 12/31/2016

| | 4th Quarter | 2016 | Trailing 3 Yrs | Trailing 5 Yrs | Since Inception 1/13/09 |
|---------------------------------------|----------------|-------|-------------------|-------------------|-------------------------------|
| FLORIDA TRUST DAY TO DAY FUND (gross) | 0.19% | 0.65% | 0.35% | 0.32% | 0.31% |
| FLORIDA TRUST DAY TO DAY FUND (net) | 0.16% | 0.51% | 0.24% | 0.20% | 0.20% |
| 3-month US Treasury Bill | 0.06% | 0.24% | 0.10% | 0.09% | 0.10% |
| Periods over one year annualized | | | | | |



DURATION DISTRIBUTION 100%



MARKET THEMES

A year of surprises came to an end with the one thing everyone expected, a rate hike by the Federal Reserve. The election of Donald Trump and Republican control of both chambers of the US Congress led to increased inflation expectations amid prospects for fiscal stimulus under the new Administration. This drove interest rates and US equity prices higher. Credit-related securities posted positive excess returns as improving economic data and the prospect of lower corporate tax rates motivated investors to embrace risk despite rising interest rates.

STRATEGY

- The portfolio holds a diversified mix of credit sectors for income generation.
- Corporate bond yield premiums remain attractive, and we expect to maintain our exposure through the purchase of bonds in the new issue market.
- We maintained our modest allocation to high-quality mortgage-backed securities (MBS) with short duration profiles for their yield and diversification benefits.

INTEREST RATES

- Treasury yields were significantly higher across all maturities, and the shorter end of the yield curve steepened. The portfolio's yield increased modestly.
- The additional carry from longer positions failed to keep pace with the negative price returns from the move higher in Treasury yields.
- Floating-rate credit and securitized holdings contributed to outperformance as prices moved minimally.

SECTORS

- The mix of fixed and floating-rate credit securities was additive to outperformance. Yield premiums between credit and government securities were unchanged.
- We continue to hold Yankee CDs with favorable coupons.
- The MBS allocation was additive to performance as floating-rate exposure benefited from yields resetting at higher rates.

MARKET PERSPECTIVE

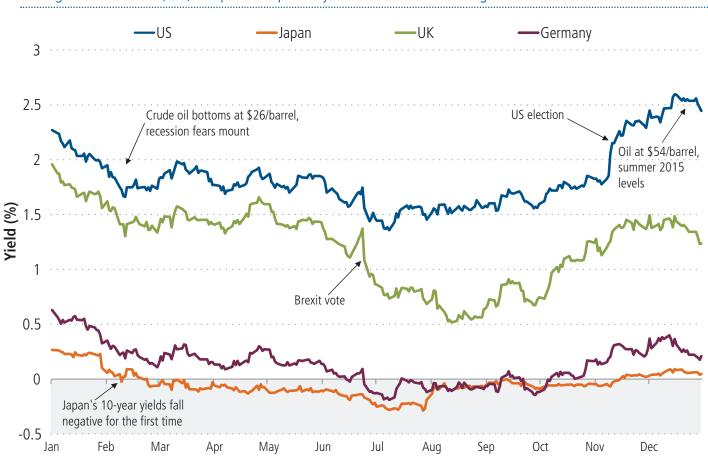
The Year in Review Through the Eyes of the Bond Market: A Tale of Two Halves

The tale of 2016 is really a tale of two halves. The government bond markets in the US, Germany, Japan and the UK tell the story best.

During the first half of the year, all four countries saw their government bond yields fall. After the price of crude oil fell to \$26/ barrel in February fears of a US and global recession took over. Falling oil prices also renewed fears of falling consumer prices (deflation). Central banks in Europe and Japan enacted additional quantitative easing and negative interest rate policy to combat low inflation, but bond yields fell further. The Japanese ten-year government bond yield dropped below zero in early 2016, and the German ten-year followed Japan's lead, moving negative during the summer.

But during the summer of 2016 interest rates pivoted. The shock Brexit vote seemed to be a key, cathartic moment for the year. While uncertainty originally moved yields lower, resilience in the UK calmed investor fears. After bottoming in early July, US Treasury yields rose steadily until late November as investors began anticipating a Federal Reserve interest rate hike. Yields then moved sharply higher with the election of Donald Trump as the next US President. The rest of the world's bond yields followed suit to varying degrees. By year-end, all bond yields had moved off their summer lows.

As monetary policy diverges, the most notable change is the differential between US and German yields. The ten-year yield differential is at the widest level since the fall of the Berlin Wall.



Ten-Year Government Bond Yields in 2016

Sources: Bloomberg

Divergence between US, UK, European & Japanese yields reflect differences in growth and inflation trends

OVER 30 YEARS OF INSPIRING CONFIDENCE WITH AN UNWAVERING COMMITMENT TO OUR CLIENTS' NEEDS.

LOS ANGELES | BOSTON | LONDON | PARIS

US DOMICILED MUTUAL FUNDS

CASH BALANCE

Payden/Kravitz Cash Balance Plan Fund

EQUITY

Equity Income Fund

GLOBAL FIXED INCOME

Emerging Markets Bond Fund Emerging Markets Corporate Bond Fund Emerging Markets Local Bond Fund Global Fixed Income Fund Global Low Duration Fund

TAX-EXEMPT FIXED INCOME

California Municipal Income Fund

US FIXED INCOME

Absolute Return Bond Fund Cash Reserves Money Market Fund Core Bond Fund Corporate Bond Fund Floating Rate Fund GNMA Fund High Income Fund Limited Maturity Fund Low Duration Fund Strategic Income Fund US Government Fund

DUBLIN DOMICILED UCITS FUNDS

EQUITY

World Equity Fund

FIXED INCOME

Absolute Return Bond Fund Global Emerging Markets Bond Fund Global Emerging Markets Corporate Bond Fund Global Government Bond Index Fund Global High Yield Bond Fund Global Inflation-Linked Bond Fund Global Bond Fund Global Short Bond Fund Sterling Corporate Bond Fund – Investment Grade US Core Bond Fund USD Low Duration Credit Fund

LIQUIDITY FUNDS

Euro Liquidity Fund Sterling Reserve Fund US Dollar Liquidity Fund

For more information about Payden & Rygel, contact us at a location listed below.

Payden&Rygel

LOS ANGELES

333 South Grand Avenue Los Angeles, California 90071 213 625-1900 BOSTON 265 Franklin Street Boston, Massachusetts 02110 617 807-1990

LONDON

1 Bartholmew Lane London EC2N 2AX United Kingdom + 44 (0) 20-7621-3000

PARIS

Representative Office 54, 56 Avenue Hoche 75008 Paris, France + 33-607-604-441